EndNote 20

Danielle Westmark, MLIS

Leon S. McGoogan Health Sciences Library



Objectives



Understand the functionality of EndNote



Insert citation records into EndNote from databases and websites



Add references to a Word document using Cite While You Write

Introduction To EndNote/EndNote online



EndNote/Citation Manager

EndNote allows you to:

- Manage all your citation records in one place
- Access and store full-text PDFs
- Generate bibliographies in preferred citation formats (APA 7, JAMA/AMA, Vancouver, etc.)
- Install writing tools for Word that allow you to insert in-text citations and reference lists
- Share collections with colleagues for collaboration
- Assist with the removal of duplicates

Comparison (RefWorks & EndNote)

EndNote (Desktop App)	RefWorks
Requires installation on a PC or Mac; EndNote Online available	Cloud Based only
Direct export (using Firefox) from databases and Google Scholar	Direct export from some databases and Google Scholar
Fair to moderate learning curve	Fairly easy to learn
Can customize to meet research needs; groups; customize citations	Can customize to meet research needs; folders; customize citations
Create bibliography and in-text citations in Microsoft Word and Apple Pages	Create bibliography and in-text citations in Microsoft Word and Office 365; GoogleDocs

Getting Access to EndNote

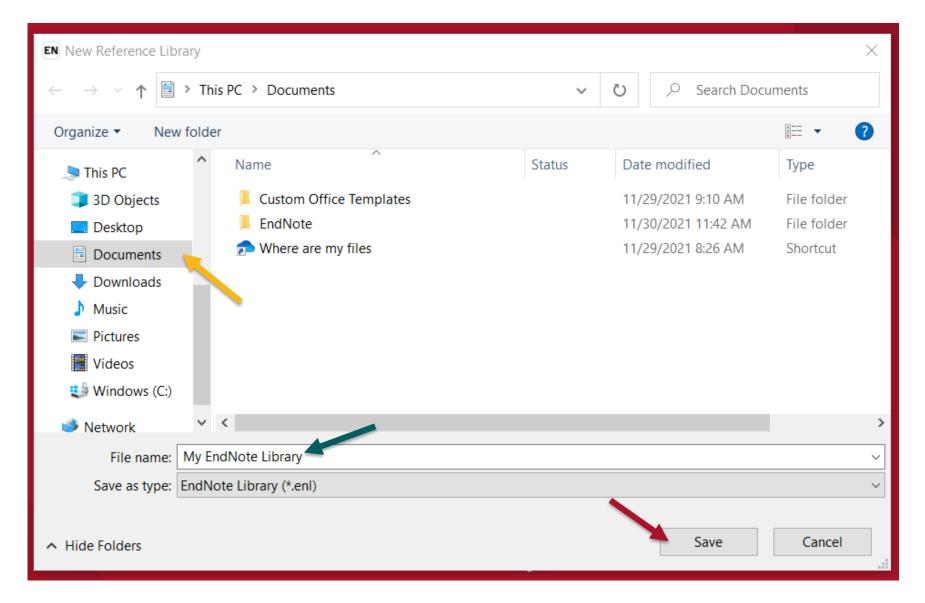
EndNote 20 is available from the UNMC Research Information Technology Office (RITO)

https://www.unmc.edu/vcr/rito/software/endno te/index.html

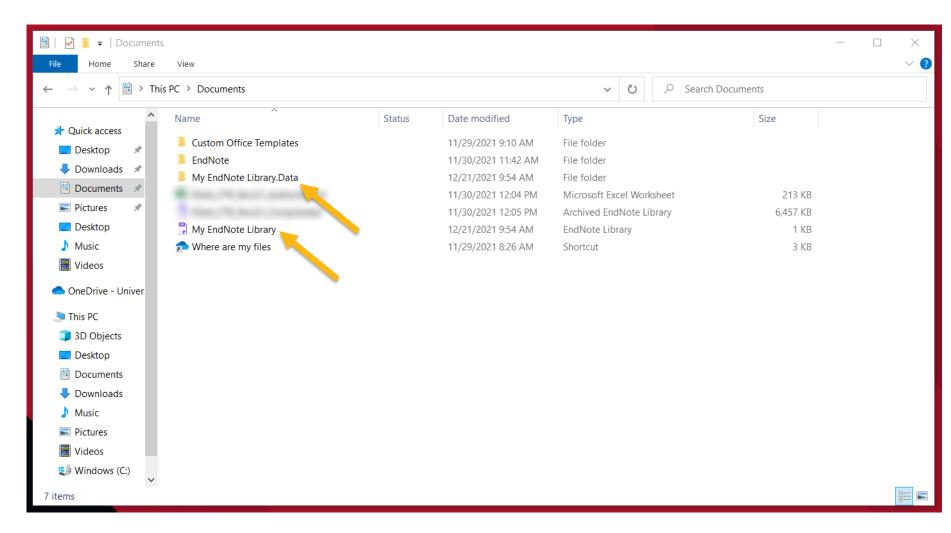
There are separate instructions for UNMC owned workstations (Mac and Windows), personal Windows computers, and personal Mac computers.

Contact <u>rito@unmc.edu</u> for assistance with downloading the software

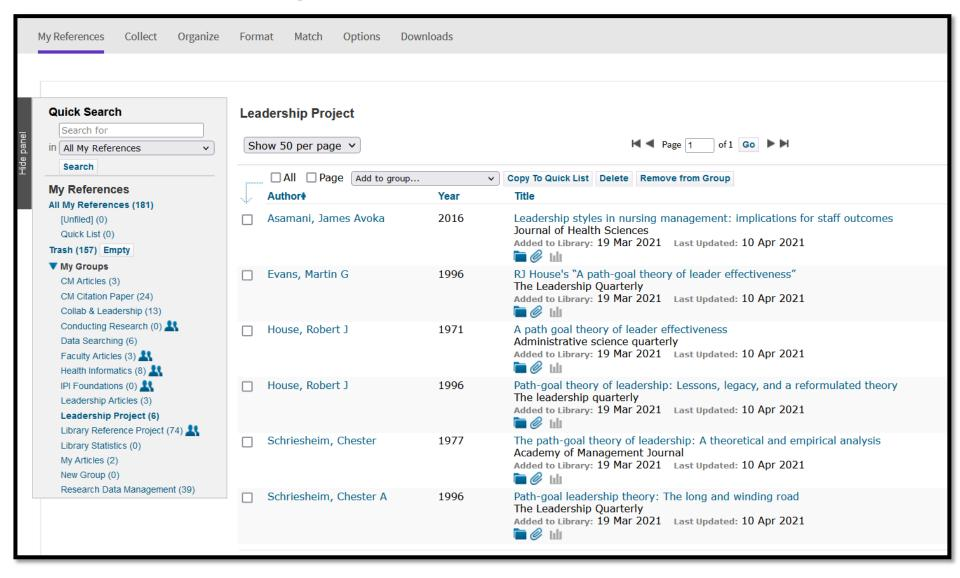
Getting Started



Getting Started



EndNote Online

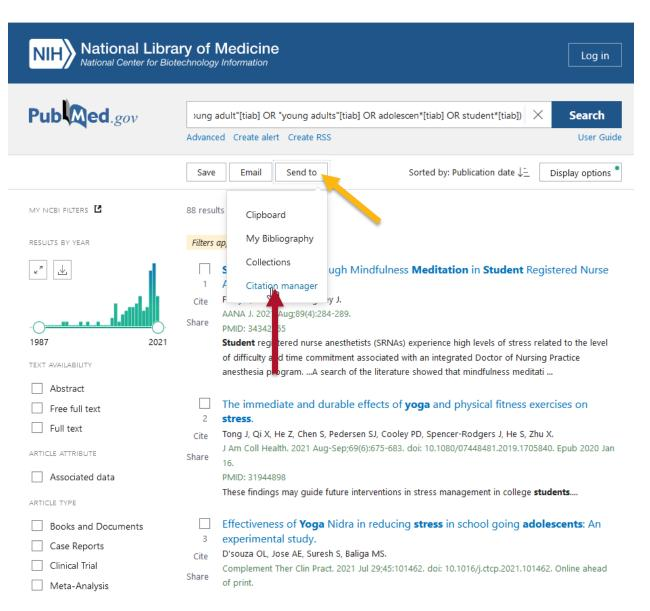


Adding Citation Records to EndNote

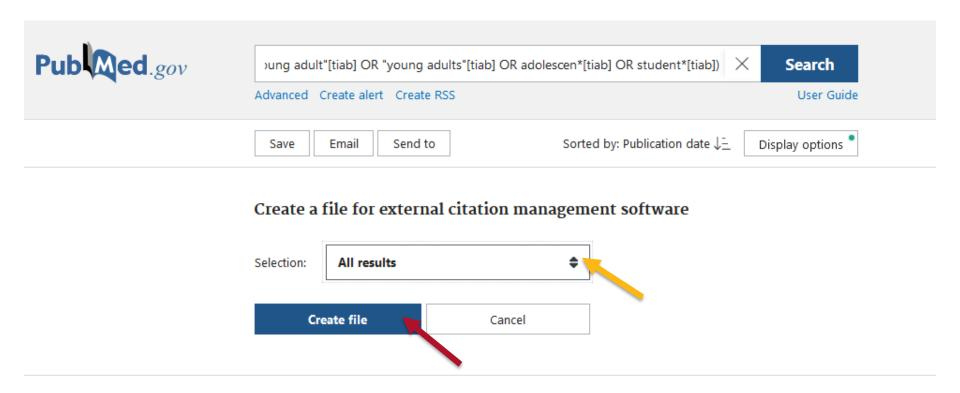


PubMed – 2 methods to export

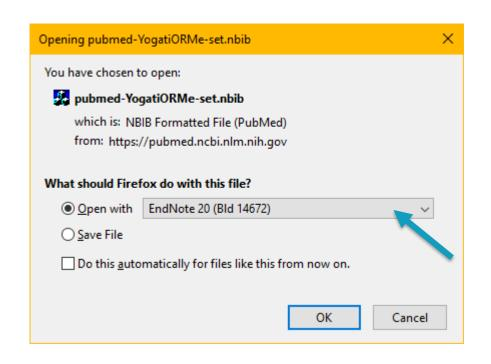
- Search PubMed within EndNote
- Importing into EndNote
 - 1. Direct export using the Firefox web browser
 - Manually import citation records if using Chrome, Safari, Microsoft Edge browsers
 - Instructions: https://unmc.libguides.com/en dnote/references

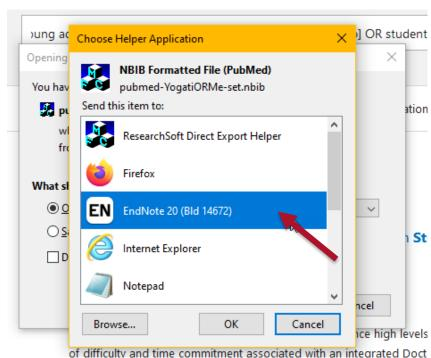


- 1. Have EndNote open
- 2. Using **Firefox**, run a search in PubMed
- 3. Click on the Send To button
- 4. Select the Citation Manager option

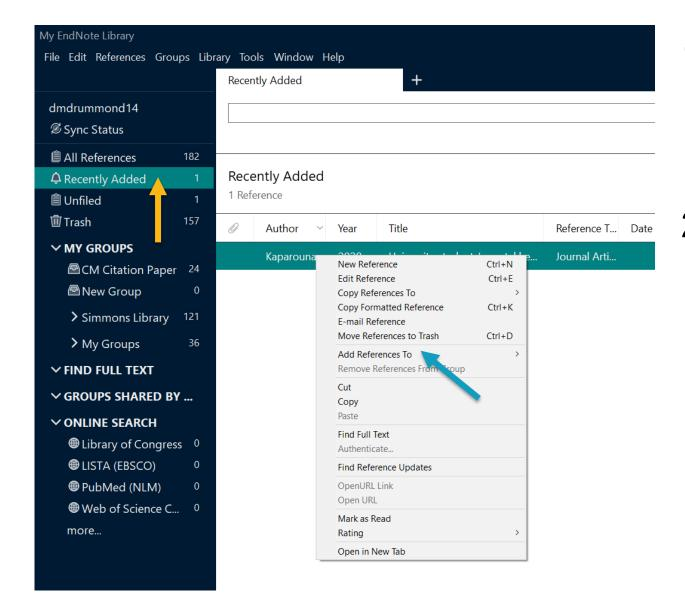


- Choose your Selection (All Results, Results on this page, Selected)
- 2. Click on Create File



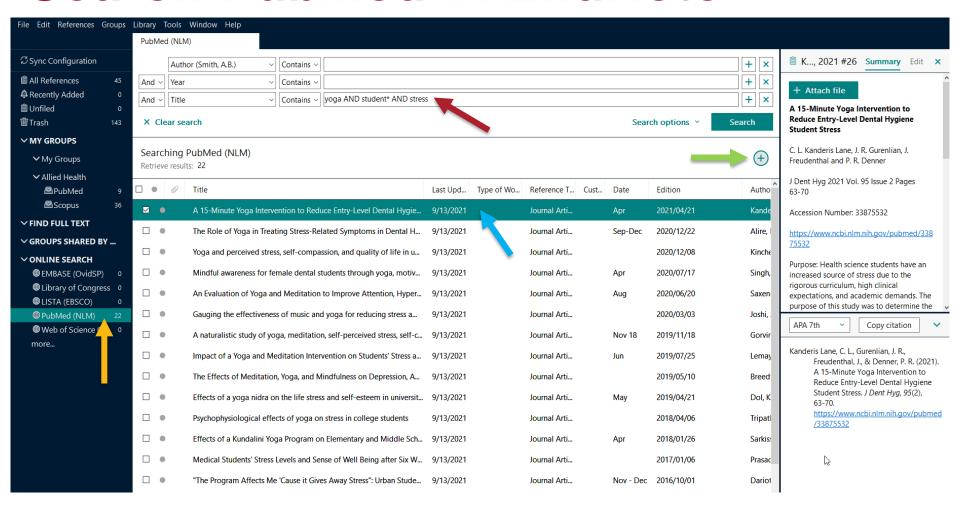


- 1. Select the radio button "Open With" and Choose EndNote
- 2. If you don't see EndNote as an option, click "Other" and select EndNote in the list

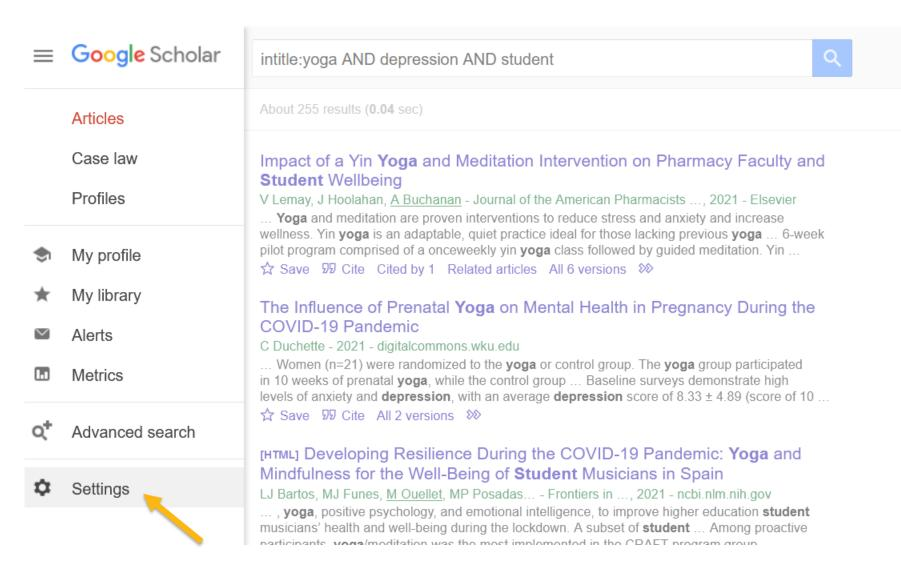


- 1. Citations will go to Recently Added
- 2. Add to a group:
 Select citation(s) > Right Click > Add References To

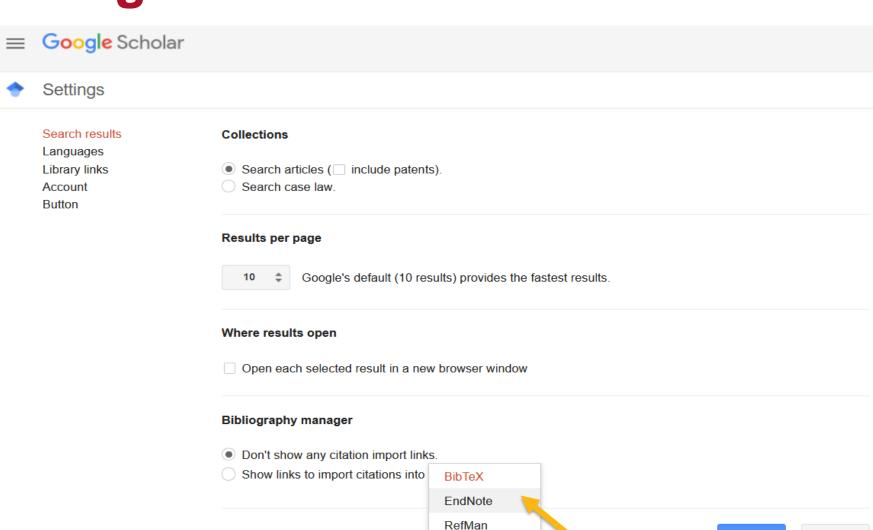
Search PubMed in EndNote



Google Scholar



Google Scholar



RefWorks

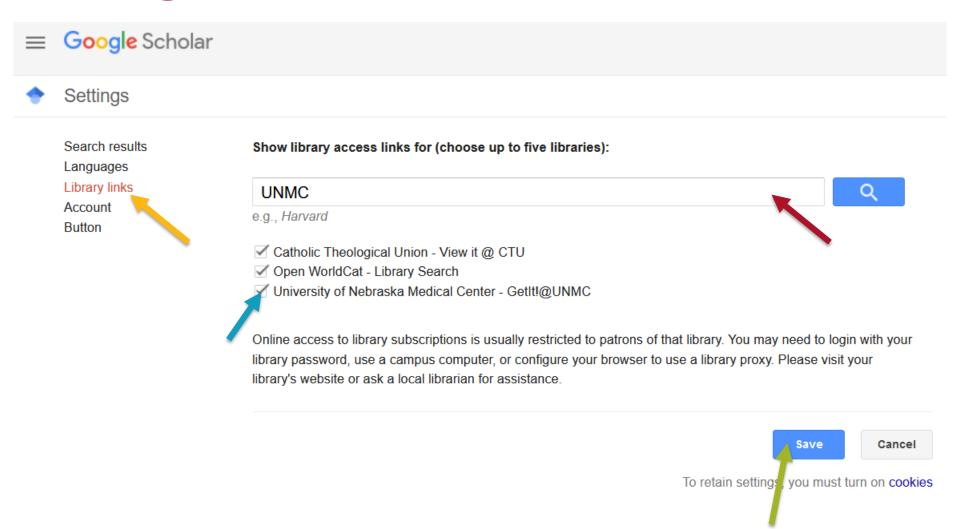
Save

To retain settings, you must turn

Cancel

on cookies

Google Scholar – link to Full-text



Google Scholar

[HTML] **Mental health** status, anxiety, and depression levels of Bangladeshi university **students** during the COVID-19 **pandemic**

RA Faisal, MC Jobe, O Ahmed, T Sharker - ... Journal of **Mental Health** and ..., 2021 - Springer The current COVID-19 **pandemic** has affected people of all ages across the world both physically and psychologically. Understanding COVID-19's impact on university **students' mental health** status in Bangladesh has been limited, yet is a necessary population to study ...

☆ Save 59 Cite Cited by 35 Related articles All 9 versions Import into EndNote

[HTML] **Mental health** prevalence and predictors among university **students** in nine countries during the COVID-19 **pandemic**: A cross-national study

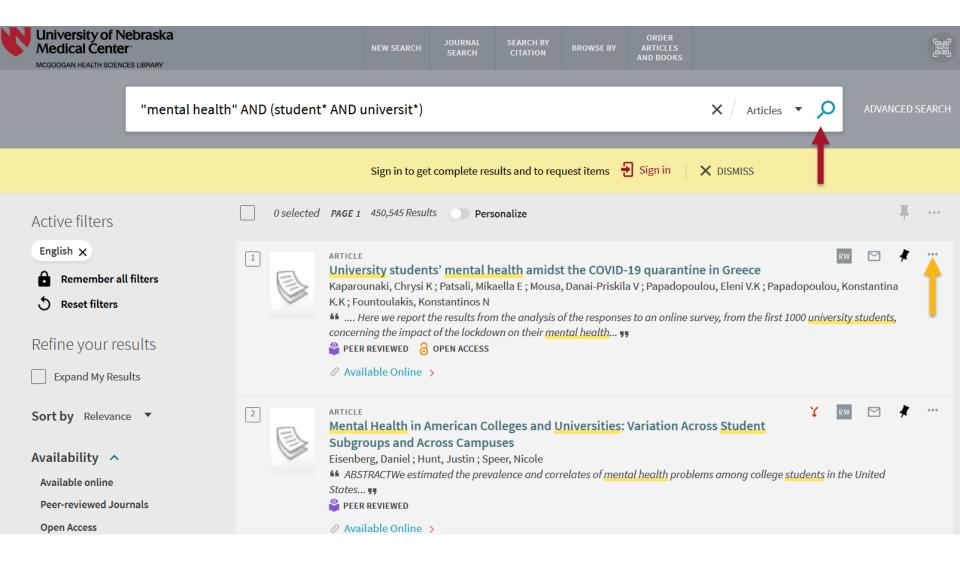
<u>D Ochnik, AM Rogowska, C Kuśnierz, M Jakubiak...</u> - Scientific reports, 2021 - nature.com The **student** population has been highly vulnerable to the risk of **mental health** deterioration during the coronavirus disease (COVID-19) **pandemic**. This study aimed to reveal the prevalence and predictors of **mental health** among **students** in Poland, Slovenia, Czechia ...

☆ Save 50 Cite Cited by 2 All 18 versions Import into EndNote

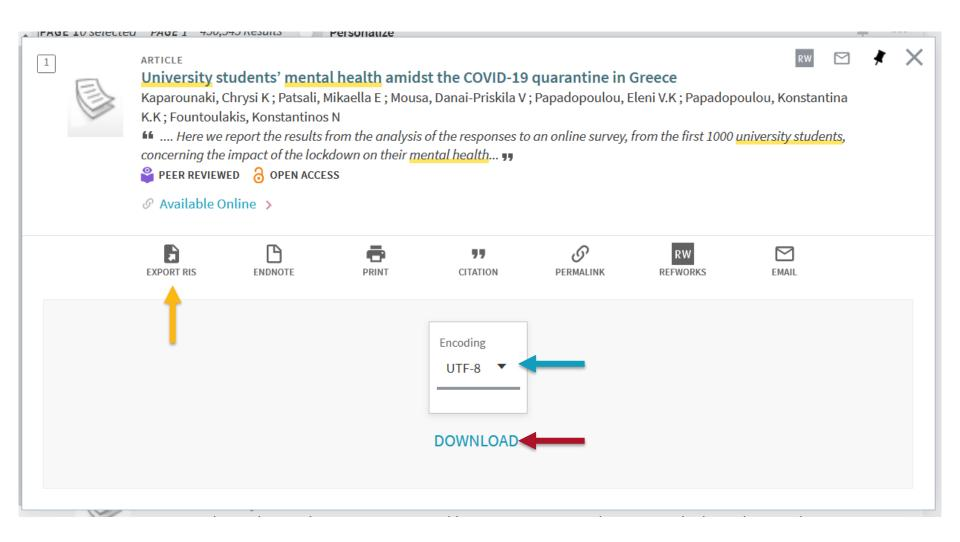
[HTML] springer.com GetIt!@UNMC

[HTML] nature.com GetIt!@UNMC

Library Catalog



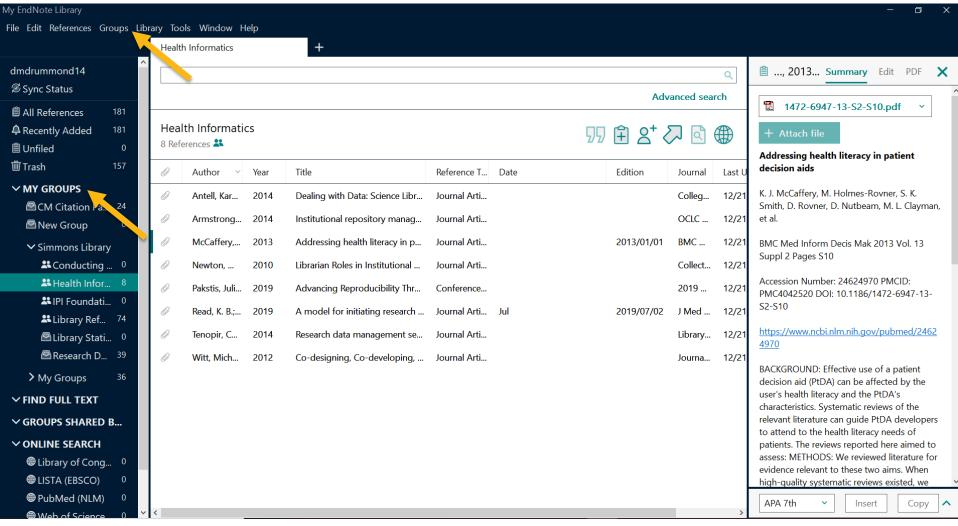
Library Catalog



Customizing EndNote

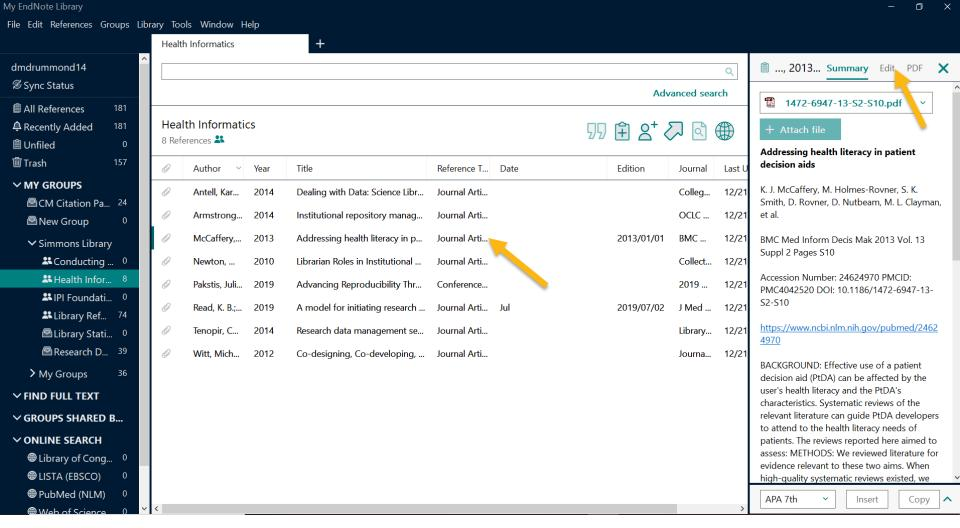


Customizing> Groups



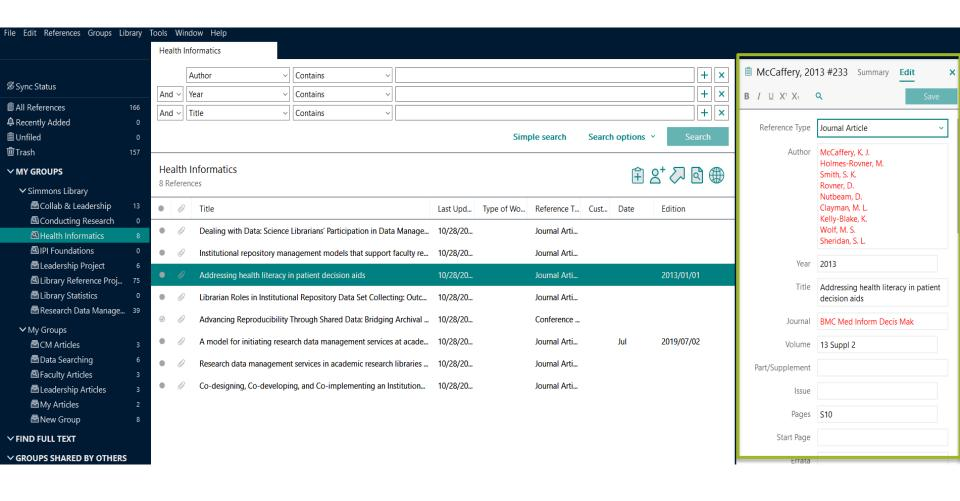
Right click **My Groups > Create Groups** to make new groups to help organize citation records

Customizing > Citation Records



Select a citation to view the record (title, author, abstract, etc.). **Click** the edit button to modify the record

Customizing > Citation Records



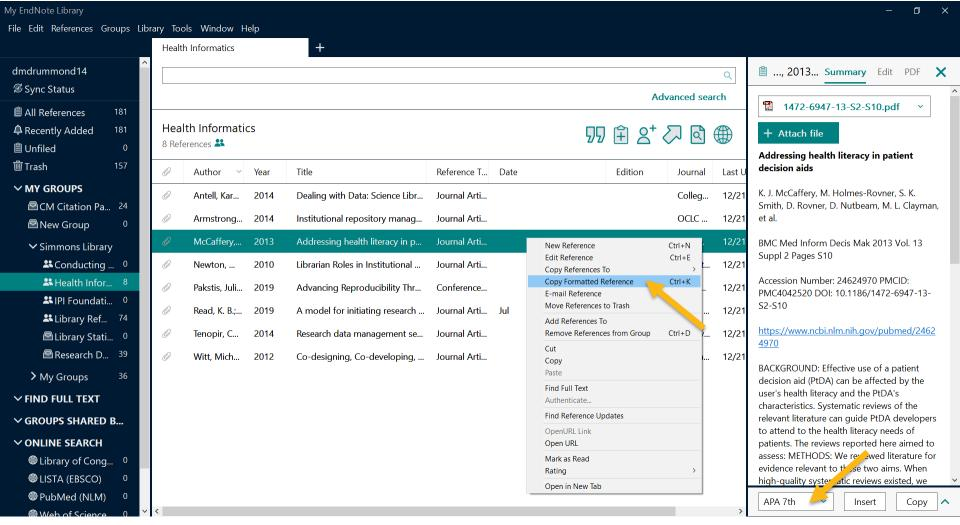
Modify citation information in the available boxes. Click Save when done.

Customizing > PDF Reader



Save your PDF's within EndNote by attaching a file to the citation record. Highlight, mark, notes, etc. feature available

Customizing > Citation Styles



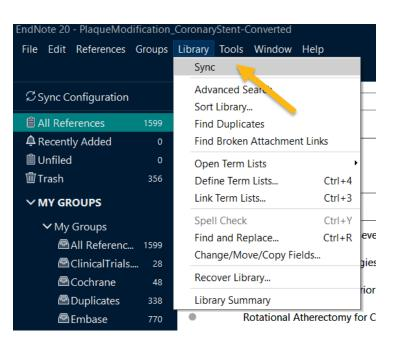
To make a quick reference list of a citations, right click a record (or multiple) and select "Copy Formatted References". Make sure your preferred style is selected

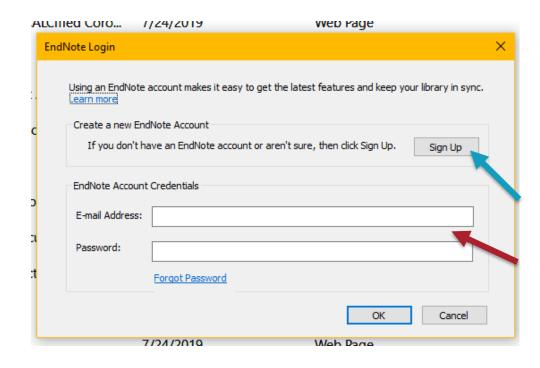
Customizing > Citation Styles

- Antell, K., Foote, J. B., Turner, J., & Shults, B. (2014). Dealing with Data: Science Librarians' Participation in Data Management at Association of Research Libraries Institutions. *College & Research Libraries*, 75(4), 557-574. https://doi.org/10.5860/crl.75.4.557
- Armstrong, M. (2014). Institutional repository management models that support faculty research dissemination. OCLC Systems & Services: International digital library perspectives, 30(1), 43-51. https://doi.org/10.1108/oclc-07-2013-0028
- McCaffery, K. J., Holmes-Rovner, M., Smith, S. K., Rovner, D., Nutbeam, D., Clayman, M. L., Kelly-Blake, K., Wolf, M. S., & Sheridan, S. L. (2013). Addressing health literacy in patient decision aids. BMC Med Inform Decis Mak, 13 Suppl 2, S10. https://doi.org/10.1186/1472-6947-13-S2-S10
- Newton, M. P., Miller, C. C., & Bracke, M. S. (2010). Librarian Roles in Institutional Repository Data Set Collecting: Outcomes of a Research Library Task Force. *Collection Management*, 36(1), 53-67. https://doi.org/10.1080/01462679.2011.530546
- Pakstis, J., Calkins, H., Dobrzynski, C., Lamm, S., & McNamara, L. (2019). Advancing Reproducibility Through Shared Data: Bridging Archival and Library Practice 2019 ACM/IEEE Joint Conference on Digital Libraries (JCDL),
- Read, K. B., Koos, J., Miller, R. S., Miller, C. F., Phillips, G. A., Scheinfeld, L., & Surkis, A. (2019). A model for initiating research data management services at academic libraries. J Med Libr Assoc, 107(3), 432-441. https://doi.org/10.5195/jmla.2019.545
- Tenopir, C., Sandusky, R. J., Allard, S., & Birch, B. (2014). Research data management services in academic research libraries and perceptions of librarians. *Library & Information Science Research*, *36*(2), 84-90. https://doi.org/10.1016/j.lisr.2013.11.003
- Witt, M. (2012). Co-designing, Co-developing, and Co-implementing an Institutional Data Repository Service. *Journal of Library Administration*, 52(2), 172-188. https://doi.org/10.1080/01930826.2012.655607

Paste your references in a word document, email, PowerPoint, etc.

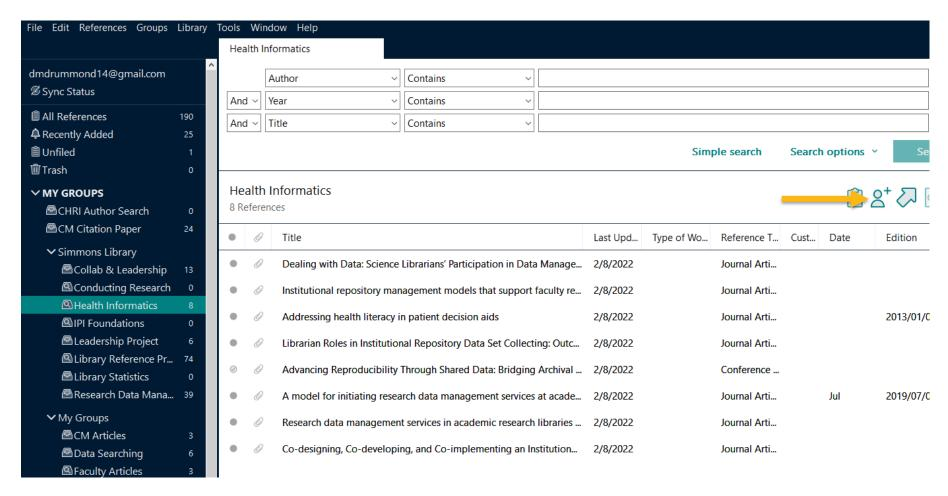
Syncing EndNote with EndNote Online





Click **Library > Sync**. Create your EndNote online account and/or enter in your account credentials. Use this to backup EndNote library or share with colleagues

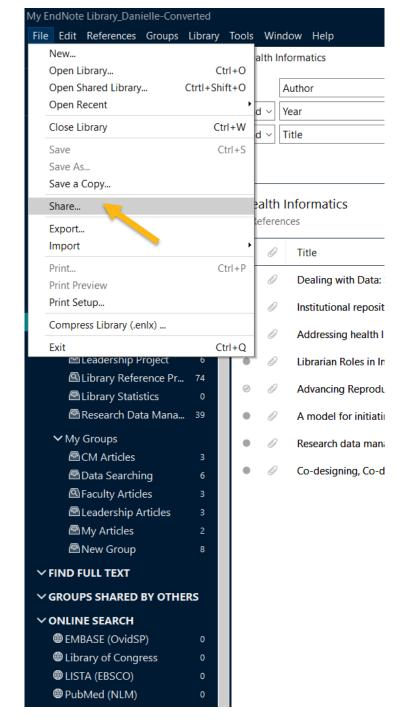
Sharing > EndNote Groups



Share EndNote groups with others. **Important**: Remember to sync your EndNote Library first.

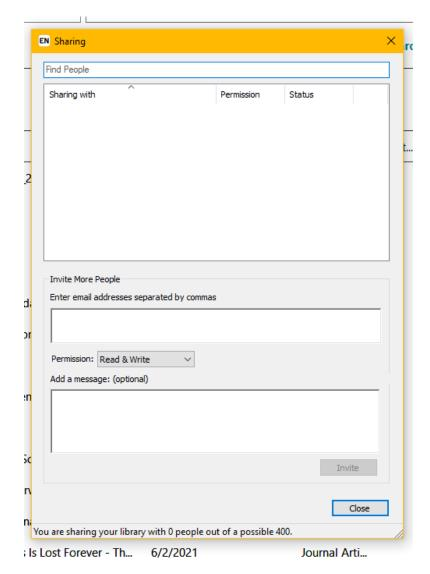
Sharing > EndNote Library

- Share your whole EndNote library with other EndNote users.
- Important: Remember to sync your EndNote library first



Sharing EndNote

- Add the email they will receive an email confirming sharing and how to access
- Set permissions to Read & Write or Read Only

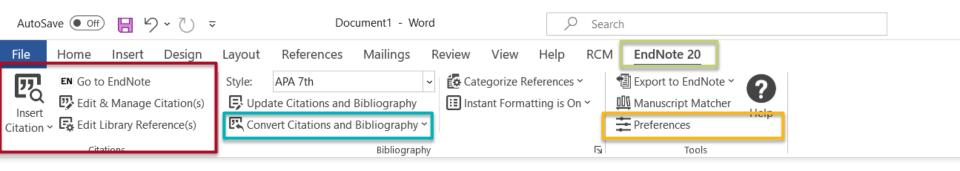


Writing with EndNote



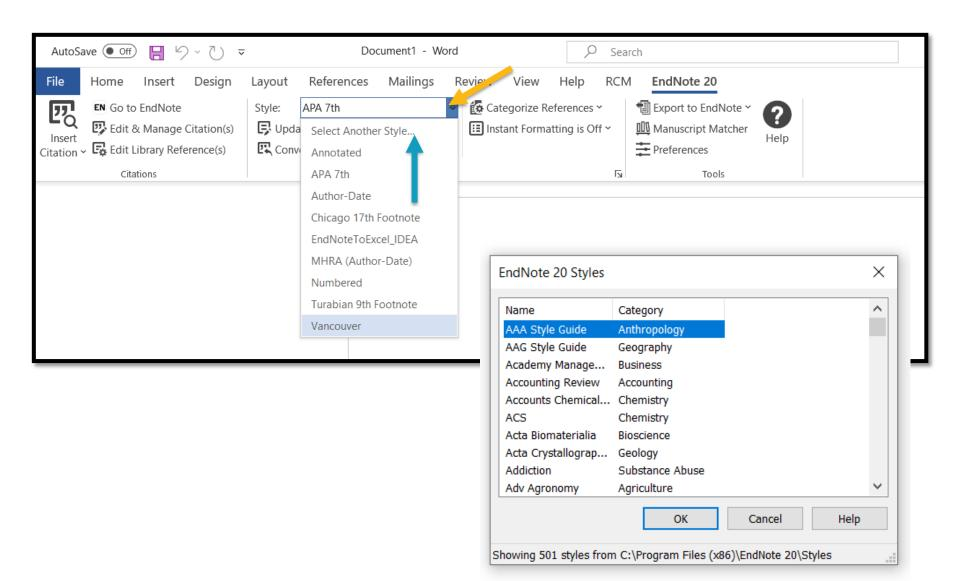
Writing with EndNote

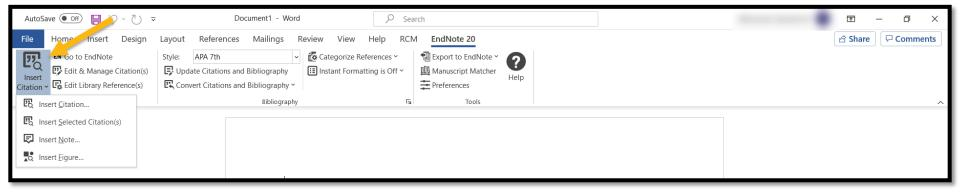
- Cite While You Write
 - Available for Microsoft Word (and PowerPoint)
 - Place in-text citations in your preferred style within a document
 - Create and format a bibliography/reference list

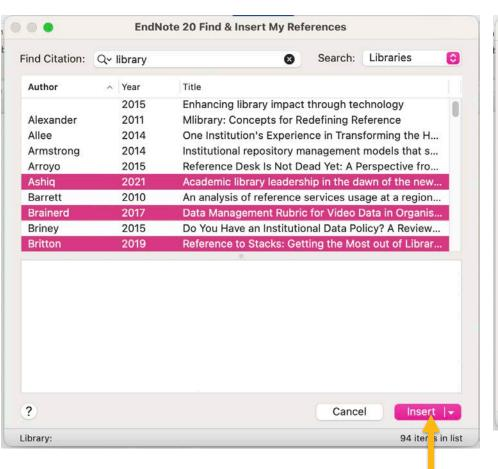


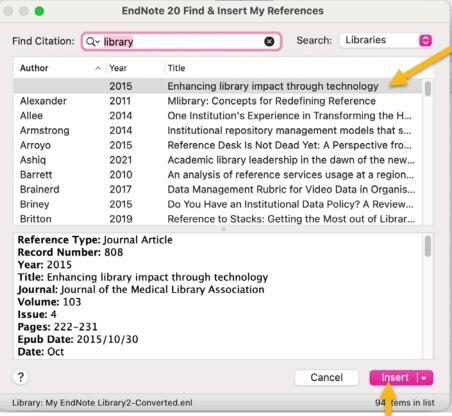
- 1) Insert, modify, and select citations
- 2) Remove the EndNote field code
- Change from EndNote desktop to EndNote Online

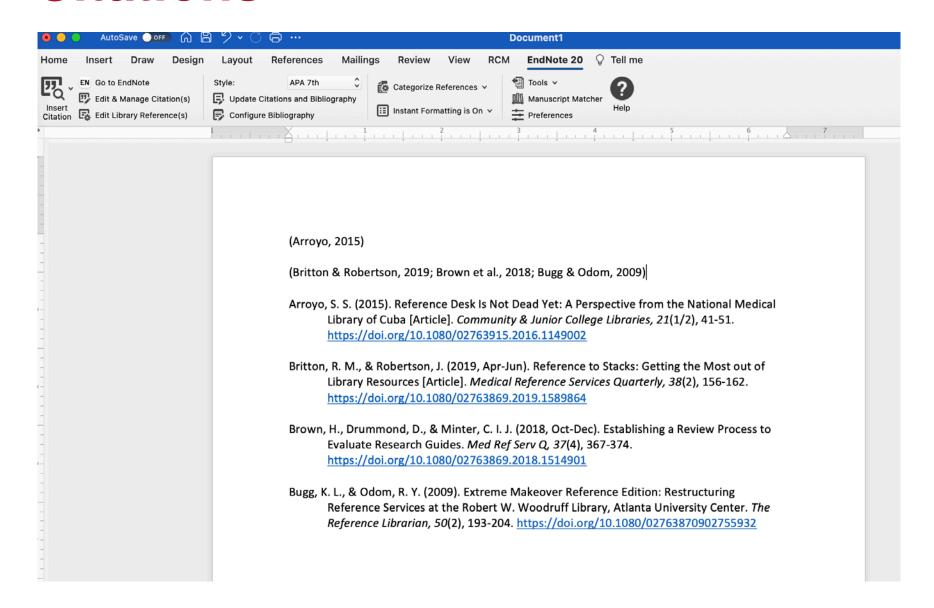
Writing with EndNote - Styles



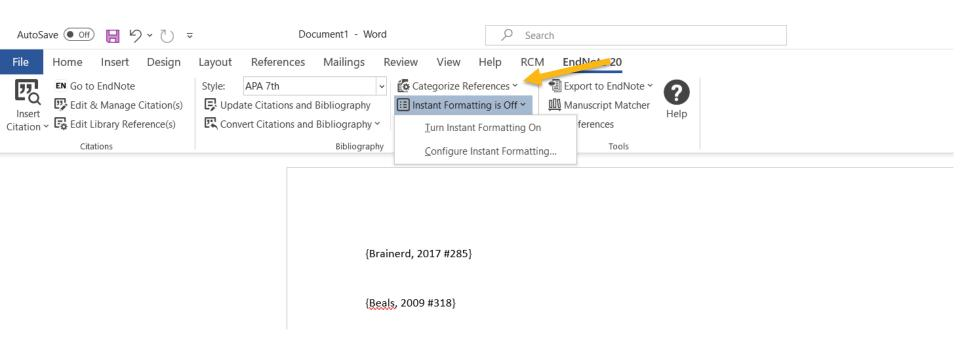






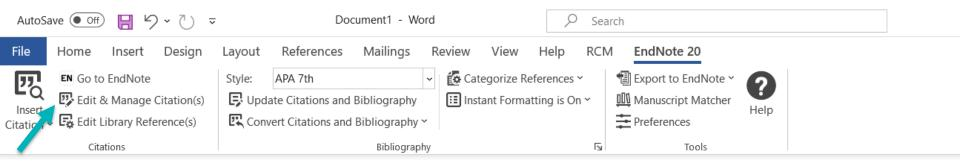


Writing with EndNote – Instant Formatting

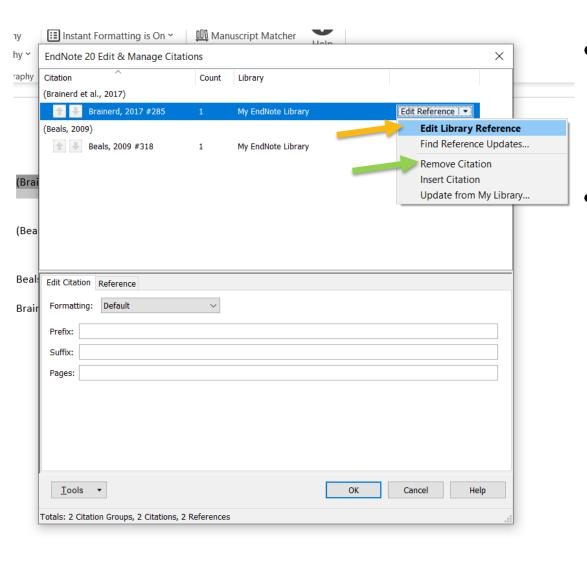


Turn "Instant Formatting" off if you don't want the bibliography displayed while writing. Turn it on to add your bibliography.

Writing with EndNote – Modifying Citations



Cite While You Write



- Modify a citation
 - Click Edit Library
 Reference this will
 open the citation in
 EndNote
- Delete/Remove a citation
 - Click Remove citation (this works better than just deleting)

Resources



EndNote Sync and EndNote Online

- Syncing EndNote and sharing with colleagues https://unmc.libguides.com/c.php?g=64458
 9&p=6809665
- Using EndNote Online (Clarivate tutorials)
 https://clarivate.libguides.com/endnote_traing/endnote_online



Contact The Library

Librarian

Emily Glenn, MLS

emily.glenn@unmc.edu

Danielle Westmark, MLIS

danielle.westmark@unmc.edu

AskUs

Email: askus@unmc.edu

Phone: 402-559-6221

EndNote Tech Support

Support phone: 1-800-336-4474, press 4

Email: endnote.support@clarivate.com

Webpage:

https://support.clarivate.com/Endnote/s/?language=en_US

