



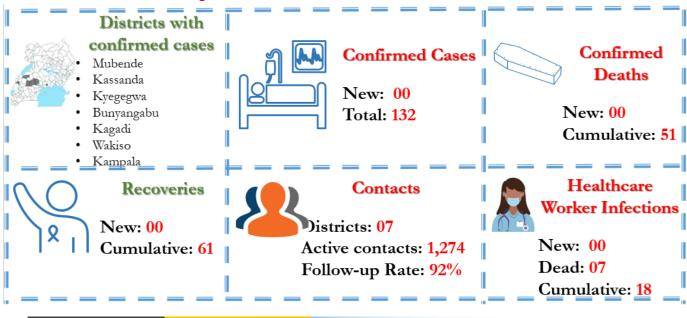
# EBOLA VIRUS DISEASE

# Republic of Uganda



## **Situation Report 44**

Data update as of 05th November 2022 at 22:00 HRS



### **Background**

On 20<sup>th</sup> September 2022, the Ministry of Health declared an outbreak of Sudan ebolavirus (SVD) after a case managed at Mubende Regional Referral Hospital (MRRH) in Mubende district was confirmed through testing at the Uganda Virus Research Institute (UVRI). This followed investigations by the National Rapid Response Team of suspicious deaths that had occurred in the district earlier in the month. This is the first time in more than a decade that Uganda reports an outbreak of Sudan ebolavirus

Ministry of Health Page I Republic of Uganda

- Today marks 47 days of response to the EVD outbreak, first case was confirmed on 19-Sep-2022.
- No newly confirmed EVD cases, deaths or recoveries in the past 24 hours.
- Case Fatality Ratio (CFR) among confirmed cases is 51/132 (39%).
- A total of 1,274 contacts actively being followed-up in seven districts, follow-up rate in the past 24 hours was 92%.

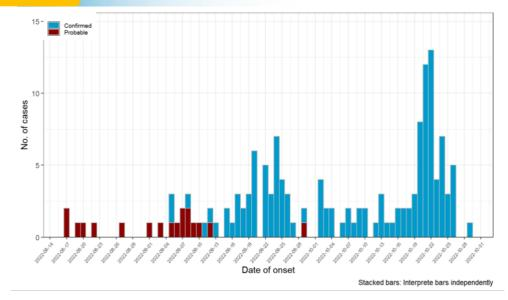
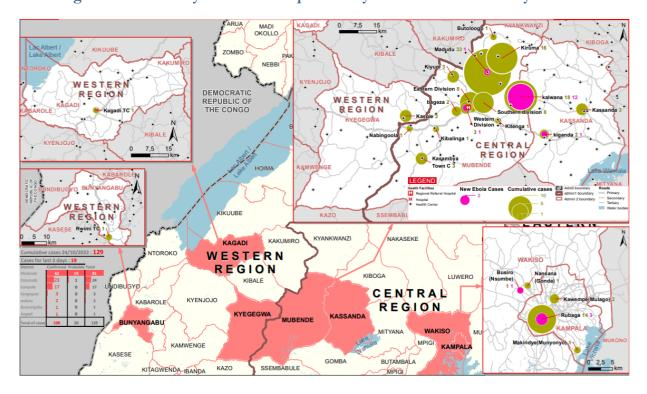


Figure 1: Time analysis of affected individuals

Figure 2: Place analysis of affected persons by district and sub-county



### Summary of Cases as of 05th November 2022 at 22:00 HRS

|                 | Last 24 Hours |     |     |     |     |     |     |       |     | Cumulative |     |     |     |     |     |       |  |  |
|-----------------|---------------|-----|-----|-----|-----|-----|-----|-------|-----|------------|-----|-----|-----|-----|-----|-------|--|--|
|                 | MUB           | KYE | KAS | KAG | WAK | KLA | BUN | Total | MUB | KYE        | KAS | KAG | WAK | KLA | BUN | Total |  |  |
| Confirmed Cases | 00            | 00  | 00  | 00  | 00  | 00  | 00  | 00    | 65  | 04         | 41  | 01  | 02  | 18  | 01  | 132   |  |  |
| Deaths          |               |     |     |     |     |     |     |       |     |            |     |     |     |     |     |       |  |  |
| Confirmed       | 00            | 00  | 00  | 00  | 00  | 00  | 00  | 00    | 29  | 01         | 17  | 01  | 00  | 03  | 00  | 49    |  |  |
| Probable        | -             | -   | -   | -   |     |     | -   | -     | 19  | 00         | 02  | 00  | 00  | 00  | 00  | 21    |  |  |
| Recoveries      | 00            | 00  | 00  | 00  | 00  | 00  | 00  | 00    | 32  | 03         | 13  | 00  | 02  | 10  | 01  | 61    |  |  |
| Confirmed HCW   |               |     |     |     |     |     |     |       |     |            |     |     |     |     |     |       |  |  |
| Cases           | 00            | 00  | 00  | 00  | 00  | 00  | 00  | 00    | 13  | 00         | 01  | 01  | 00  | 02  | 01  | 18    |  |  |
| Deaths          | 00            | 00  | 00  | 00  | 00  | 00  | 00  | 00    | 06  | 00         | 00  | 01  | 00  | 00  | 00  | 07    |  |  |

**Table Acronyms:** MUB=Mubende, KYE=Kyegegwa, KAS=Kassanda, KAG=Kagadi, WAK = Wakiso, KLA = Kampala, BUN=Bunyangabu, HCW=Healthcare Worker

Ministry of Health Page 2 Republic of Uganda

# Contact Tracing, Alert Management, Evacuations, Burials and Laboratory summaries as of 02<sup>nd</sup> November 2022 at 22:00 HRS

| Updated 05Nov22 at 22:00 hrs                  |             |          |             | Last 2      | 4 Hours |             |          |              |     |     |     |     |     |     |       |
|---|-------------|----------|-------------|-------------|---------|-------------|----------|--------------|-----|-----|-----|-----|-----|-----|-------|
|   | MUB         | KAS      | KYE         | KMA         | MSK     | MTN         | MTM      | Total        |     |     |     |     |     |     |       |
| Contacts listed                               | 0           | 0        | 0           | 0           | 0       | 0           | 0        | 0            |     |     |     |     |     |     |       |
| Contacts completed 21 days of follow-up       | 0           | 27       | 0           | 0           | 0       | 0           | 0        | 27           |     |     |     |     |     |     |       |
| Contacts under active follow-up               | 351         | 617      | 12          | 256         | 55      | 79          | 16       | 1,386        |     |     |     |     |     |     |       |
| Contacts followed-up today (% follow-up rate) |             | 584 (95) | 12<br>(100) | 234<br>(91) | 0       | 79<br>(100) | 16 (100) | 1274<br>(92) |     |     |     |     |     |     |       |
| Number of Contacts developing symptoms        | 0           | 0        | 0           | 0           | 0       | 0           | 0        | o            |     |     |     |     |     |     |       |
| Number of Contacts evacuated                  | 0           | 0        | 0           | 0           | 0       | 0           | 0        | 0            |     |     |     |     |     |     |       |
| Signals / Calls received                      | 48          | 67       | 2           | 5           | 0       | 24          | 0        | 146          |     |     |     |     |     |     |       |
| Alerts received                               | 28          | 67       | 2           | 5           | 0       | 24          | 0        | 126          |     |     |     |     |     |     |       |
| Alerts verified (%)                           | 28<br>(100) | 67 (100) | 2 (100)     | 5 (100)     | 0       | 24<br>(100) | 0        | 126<br>(100) |     |     |     |     |     |     |       |
| Alerts meeting suspect case definition        | 19          | 13       | 0           | 2           | 0       | 0           | 0        | 34           |     |     |     |     |     |     |       |
| Alerts evacuated                              | 6           | 2        | 0           | 1           | 0       | 0           | 0        | 9            |     |     |     |     |     |     |       |
| SDB death alerts                              |             | 11       |             |             |         |             |          | 11           |     |     |     |     |     |     |       |
| SDB undertaken - Community burials            | 1           | 10       |             |             |         |             |          | 10           |     |     |     |     |     |     |       |
| - Backlog cases today                         |             | 1        |             |             |         |             |          | 1            |     |     |     |     |     |     |       |
| - Samples collected from deaths               | 1 .         | 11       |             |             |         |             |          | 11           |     |     |     |     |     |     |       |
| Samples tested (suspects, rebleed, swabs)     | 39          | 10       | 0           | 12          | 1       | 1           | 0        | 63           |     |     |     |     |     |     |       |
| EMS Ambulance fleet                           | 13          | 11       |             | 5           |         |             |          | 29           | 1   |     |     |     |     |     |       |
| EMS alerts handled                            | 15          | 22       |             | 1           |         |             |          | 38           |     |     |     |     |     |     |       |
| EMS evacuations - ALL                         | 13          | 21       |             | 1           |         |             |          | 35           |     |     |     |     |     |     |       |
| - to ED                                       | 3           | 15       |             |             |         |             |          | 18           |     |     |     |     |     |     |       |
| - to ETU                                      | 1           | 0        |             |             |         |             |          | 1            |     |     |     |     |     |     |       |
| - to Madudu                                   | 0           | 1        |             |             |         |             |          | 1            |     |     |     |     |     |     |       |
| - Psychosocial, mental                        | 2           | 5        |             |             |         |             |          | 7            |     |     |     |     |     |     |       |
| - declined                                    | 2           | 1        |             |             |         |             |          | 3            |     |     |     |     |     |     |       |
| Triage Category - Red                         | 0           | 3        |             |             |         |             |          | 3            |     |     |     |     |     |     |       |
| - Yellow                                      | 4           | 7        |             |             |         |             |          | 11           |     |     |     |     |     |     |       |
| - Green                                       | 2           | 11       |             |             |         |             |          | 13           |     |     |     |     |     |     |       |
|   |             |          |             |             |         |             | С        | umulativ     | re  |     |     |     |     |     | Total |
|   | MUB         | KAS      | FPC         | KYE         | KAG     | KAK         | KMA      | MSK          | LUW | NAK | NTG | MTN | MTM | BUN |       |
| Contacts listed                               | 2187        | 842      | 3           | 70          | 23      | 67          | 441      | 55           | 5   | 8   | 20  | 82  | 16  | 48  | 3,86  |
| Contacts completed 21 days of follow-up       | 1711        | 136      | 3           | 55          | 23      | 67          | 158      | 0            | 5   | 8   | 20  | 3   | 0   | 48  | 2,23  |
| SDB death alerts                              |             | .87      |             |             |         |             |          |              |     |     |     |     |     |     | 18    |
| SDB undertaken - Community burials            |             | .26      |             |             |         |             |          |              |     |     |     |     |     |     | 1     |
| - Healthcare facility deaths                  |             | 46       |             |             |         |             |          |              |     |     |     |     |     |     |       |

Table Acronyms: MUB=Mubende, KYE=Kyegegwa, FPC= Fort Portal City, KAS=Kassanda, KAG=Kagadi, KMA = Kampala Metropolitan (Kampala + Wakiso), BUN = Bunyangabu, KAK = Kakumiro, NAK = Nakasongola, LUW = Luweero, MTN = Mityana, MTM = Mitooma, NTG = Ntungamo, MSK = Masaka

#### **Actions to date**

The Ministry of Health (MoH), Districts, and partners in Uganda are implementing several outbreak control interventions in Mubende and her surrounding districts to contain the disease spread. An overview of key activities is summarized below:

#### Response Pillar Key Updates in the past 24 hours Daily DTF and IMT-specific meetings within all affected districts; NTF scheduled thrice a week. Coordination A total of 2,237 previously listed contacts have finished 21-days of follow-up. Of these, 174 are within the districts of Kakumiro, Fort Portal City, Kagadi, Luweero, Nakasongola, Ntungamo and Bunyangabu Active contacts for follow-up within the past 24-hours are 1,274 within seven districts. Follow up rate for contacts is at 92% Surveillance & Total alerts validated within the past 24-hours were 126, of which 34 met the suspected case Contact tracing definition and nine were evacuated. A total of 31 alerts received from 15 category #2, #3 districts: Kampala (07), Masaka (01), Mpigi (01), Wakiso (05), Amuru (01), Bushenyi (01), Gomba (04), Gulu (01), Hoima (02), Kalangala (01), Kayunga (02), Lamwo (01), Masindi (01), Mityana (01), Mpigi (02). All tested NEGATIVE for EVD (SUD) Laboratory Total of 81 samples processed at UVRI and Mubende mobile lab within the past 24 hours

Ministry of Health Page 3 Republic of Uganda

#### Response Pillar

#### Key Updates in the past 24 hours

Case Management Emergency Medical Services

Safe & Dignified

Infection Prevention & Control (IPC)

Burials

Risk Communication & Public Awareness

Social Mobilisation & Stakeholder Engagement

Mental Health & Psychosocial Social Support

Timely sample collection upon receipt of filled CIF in Mubende, daily lab review meetings held

- Ompleted Cohort #3 training in case management
- A total of 21 evacuations done in Mubende, 13 in Kassanda and one in Kampala / Wakiso.
- On a sad note, team still grieved after one member succumbed to EVD
- Onducted ten safe and dignified burials within the past 24 hours.
- One backlog case in the past 24 hours alert received past 18:00 hrs.
- Team Kassanda disinfected one in Kikandwa village, Kalwana Sub county; disinfected the Kikandwa HCIII screening area and re-assessed Kikandwa HCIII using the ring approach where the score was 75.6%
- At least 120 radio spots messages continue to be aired daily through six radio stations in Mubende, Kassanda, Kagadi, Kakumiro, Buyangabu and Kyegegwa.
- At total of 350 IEC materials disseminated in Kagadi and Bunyangabu
- House to house sensitization continued in five districts of Mubende, Bunyangabu, Kagadi, Kyegegwa and Kassanda by community volunteers and VHT where 898 households and 8,480 (4,411 males & 4,069 females) people were reached with EVD prevention messages.
- RCCE team together with case management team attended a burial celemony in Butooke village, Kyegegwa and sensitized 241 (103 males & 138 females on EVD).
- RCCE team sensitized Bweranyange SDA church in Kagadi congregation and reached 148(66 males & 82 females) with EVD messages.
- RCCE team conducted dialogues and small group discussions in Mpeefu sub-county, Kagadi and reached 156 (74 males & 82 females) people with EVD prevention messages.
- RCCE team in Mubende sensitized 81 (31 males & 50 females) pupils and 5 males teachers of Hillside Nursery and primary school on EVD prevention.
- Three (2 females & 1 male) Nabingoola HCIII staff in Mubende were engaged on EVD prevention and found were following SOPs and sensitizing at least 700 people on EVD per month. The facility had IEC materials displayed key service points.
- RCCE team in Bunyangabu conducted community engagement and sensitized 40 (27 females & 13) males) community volunteers of YOLIDA CBO on EVD prevention.
- Bunyangabu RCCE team sensitized 45 (26 females & 19 males) local leaders of Nyakigumba town council during the launch of polio vaccination campaign.
- At least 26 head teachers/deputies from schools in Makindye Division, Kampala were trained on EVD response and prevention
- Team followed-up five survivors on phone to understand their well-being a few reported stigma
- Team provided supportive counselling to all staff working at the Mubende quarantine; supportive counseling offered to six EVD confirmed clients; and psychosocial support offered to four clients from Madudu ETU.
- A total of 12 clients from Mubende emergency ward were prepared for discharge and reunited with their families; ten discharged clients from MRRH ETU annex were escorted back home; two clients from ETU Madudu were reunited with their families

#### Key messages to the public

- People in the community should call an alert hotline or go to a health facility if they have symptoms (e.g., fever, headache, weakness, vomiting, bloody diarrhoea or urine, bleeding from body openings).
- Current hotline numbers for Mubende are: 0800200043 (Toll-free), 0762640374, 0762640379, 0708062203, 0702869375, 0708052008, 0762659215 (Not toll-free). For Kampala Metropolitan Area: 0800 299000 (toll-free), 0756979282, 0782160174, 0780384997, 0771414202 (non-toll free). Bunyangabu: 0787437139
- Free alert SMS on **6767** starting with the 'ALERT' key word; Free alert SMS to U-report on 8500
- Ocmmunity should not fear people who have been discharged from the ETU and returned home.

Ministry of Health Republic of Uganda Page 4